
PALACE RESIDENCES DUBAI CREEK HARBOUR

FLOOR PLANS



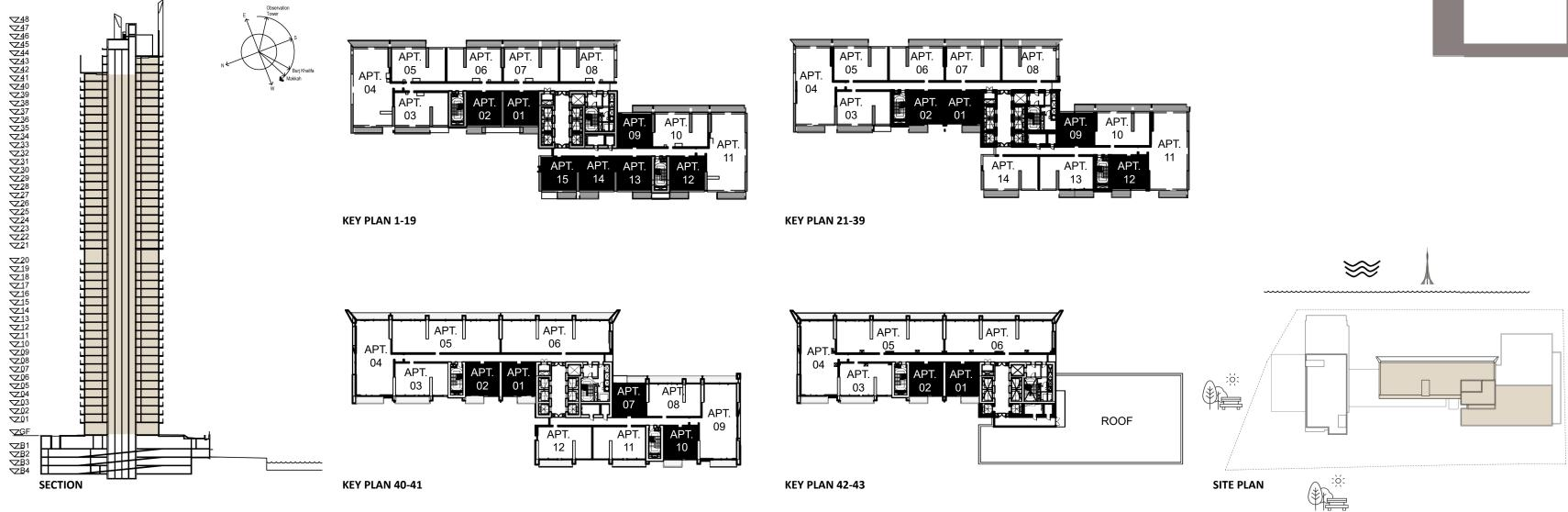




I BEDROOM

LEVEL I TO 43

LEVEL	UNIT NO	UNIT	AREA	BALCONY AREA		TOTAL AREA	
	UNITINU	SQM	SQFT.	SQM.	SQFT.	SQM.	SQFT.
TYPICAL 1-19	UNIT 01	57.59	619.89	7.08	76.21	64.67	696.10
	UNIT 02	57.53	619.25	7.52	80.94	65.05	700.19
	UNIT 09	56.87	612.14	7.81	84.07	64.68	696.21
	UNIT 12	57.91	623.34	7.57	81.48	65.48	704.82
	UNIT 13	57.75	621.62	7.59	81.70	65.34	703.32
	UNIT 14	58.22	626.67	7.59	81.70	65.81	708.37
	UNIT 15	58.32	627.75	7.59	81.70	65.91	709.45
TYPICAL 21-39	UNIT 01	57.59	619.89	7.08	76.21	64.67	696.10
	UNIT 02	57.53	619.25	7.52	80.94	65.05	700.19
	UNIT 09	56.87	612.14	7.81	84.07	64.68	696.21
	UNIT 12	57.92	623.45	7.57	81.48	65.49	704.93
TYPICAL 40-41	UNIT 01	57.59	619.89	7.08	76.21	64.67	696.10
	UNIT 02	57.53	619.25	7.52	80.94	65.05	700.19
	UNIT 07	56.87	612.14	7.81	84.07	64.68	696.21
	UNIT 10	57.92	623.45	7.57	81.48	65.49	704.93
TYPICAL 42-43	UNIT 01	57.59	619.89	7.08	76.21	64.67	696.10
	UNIT 02	57.53	619.25	7.52	80.94	65.05	700.19



FLOOR PLAN 1. All dimensions are in imperial and metric, and measured from finish to finish excluding construction tolerances. 2. All materials, dimensions, and drawings are approximate only. 3. Information is subject to change without notice, at developer's absolute discretion. 4. Actual area may vary from the stated area. 5. Drawings not to scale. 6. All images used are for illustrative purposes only and do not represent the actual size, features, specifications, fittings, and furnishings. 7. The developer reserves the right to make revisions / alterations, at it's absolute discretion, without any liability whatsoever.







LEVEL	UNIT NO	UNIT AREA		BALCONY AREA		TOTAL AREA	
		SQM	SQFT.	SQM.	SQFT.	SQM.	SQFT.
TYPICAL 1-19	UNIT 03	88.39	951.42	13.77	148.22	102.16	1099.64
	UNIT 05	87.74	944.43	13.84	148.97	101.58	1093.40
	UNIT 06	88.56	953.25	13.84	148.97	102.40	1102.22
	UNIT 03	88.39	951.42	13.77	148.22	102.16	1099.64
	UNIT 05	87.74	944.43	13.84	148.97	101.58	1093.40
TYPICAL 21-39	UNIT 06	88.56	953.25	13.84	148.97	102.40	1102.22
	UNIT 13	88.30	950.45	13.43	144.56	101.73	1095.01
	UNIT 14	88.86	956.48	13.43	144.56	102.29	1101.04
TYPICAL 40-41	UNIT 03	88.39	951.42	13.66	147.04	102.05	1098.46
	UNIT 11	88.30	950.45	13.43	144.56	101.73	1095.01
	UNIT 12	88.86	956.48	13.43	144.56	102.29	1101.04
TYPICAL 42-43	UNIT 03	88.39	951.42	13.66	147.04	102.05	1098.46



FLOOR PLAN 1. All dimensions are in imperial and metric, and measured from finish to finish excluding construction tolerances. 2. All materials, dimensions, and drawings are approximate only. 3. Information is subject to change without notice, at developer's absolute discretion. 4. Actual area may vary from the stated area. 5. Drawings not to scale. 6. All images used are for illustrative purposes only and do not represent the actual size, features, specifications, fittings, and furnishings. 7. The developer reserves the right to make revisions / alterations, at it's absolute discretion, without any liability whatsoever.

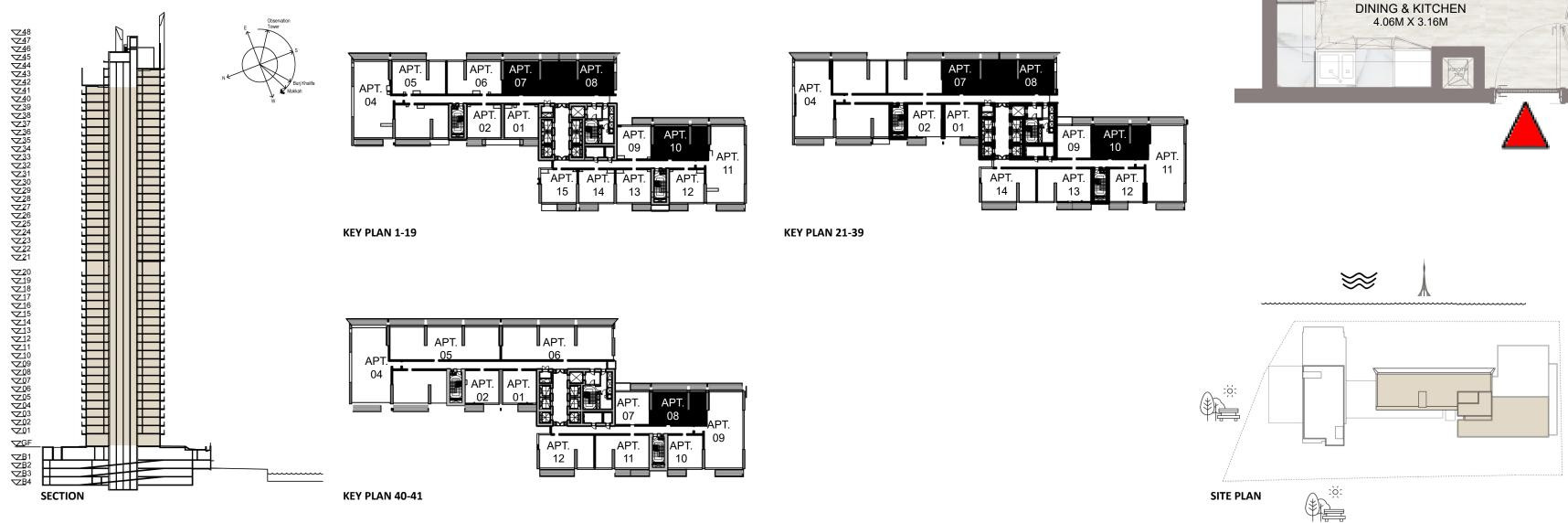




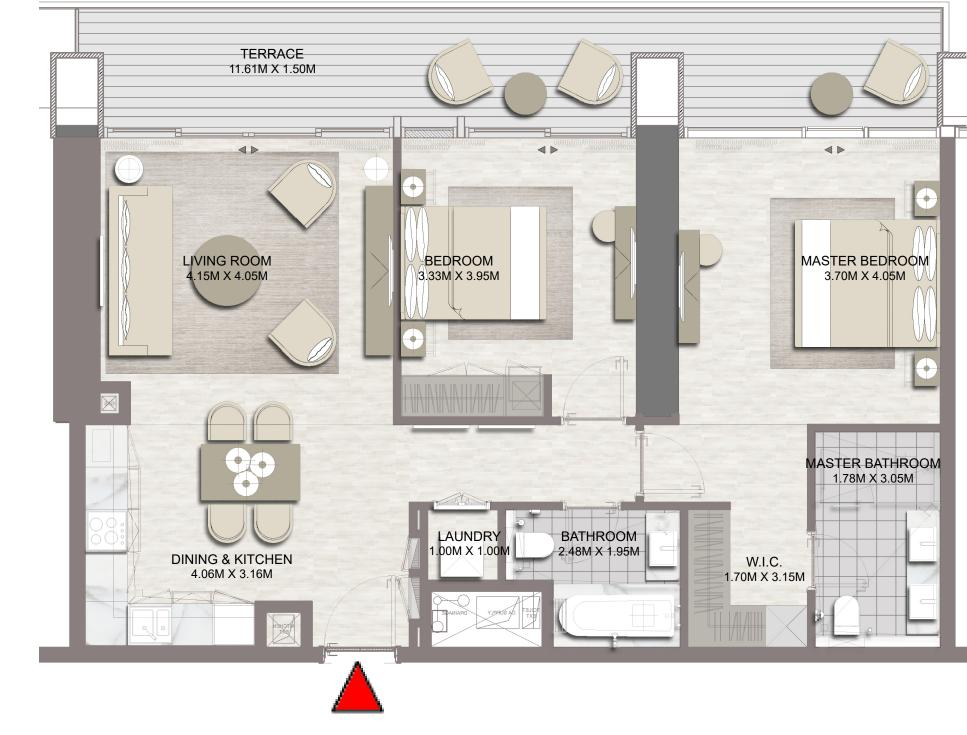
PALACE RESIDENCES DUBAI CREEK HARBOUR 2 BEDROOM - TYPE B

LEVEL I TO 41

UNIT NO UNIT 07	UNIT AR SQM	SQFT.	BALCONY SQM.	AREA SQFT.	TOTAL A	
		SQFT.	SQM.	SQFT.	SOM	COLT
UNIT 07					501111	SQFT.
	88.56	953.25	20.85	224.43	109.41	1177.68
UNIT 08	88.13	948.62	21.77	234.33	109.90	1182.95
UNIT 10	88.61	953.79	20.50	220.66	109.11	1174.45
UNIT 07	88.56	953.25	20.85	224.43	109.41	1177.68
UNIT 08	88.13	948.62	21.77	234.33	109.90	1182.95
UNIT 10	88.61	953.79	20.50	220.66	109.11	1174.45
UNIT 08	88.61	953.79	20.50	220.66	109.11	1174.45
	UNIT 10 UNIT 07 UNIT 08 UNIT 10	UNIT 10 88.61 UNIT 07 88.56 UNIT 08 88.13 UNIT 10 88.61	UNIT 10 88.61 953.79 UNIT 07 88.56 953.25 UNIT 08 88.13 948.62 UNIT 10 88.61 953.79	UNIT 10 88.61 953.79 20.50 UNIT 07 88.56 953.25 20.85 UNIT 08 88.13 948.62 21.77 UNIT 10 88.61 953.79 20.50	UNIT 10 88.61 953.79 20.50 220.66 UNIT 07 88.56 953.25 20.85 224.43 UNIT 08 88.13 948.62 21.77 234.33 UNIT 10 88.61 953.79 20.50 220.66	UNIT 10 88.61 953.79 20.50 220.66 109.11 UNIT 07 88.56 953.25 20.85 224.43 109.41 UNIT 08 88.13 948.62 21.77 234.33 109.90 UNIT 10 88.61 953.79 20.50 220.66 109.11



FLOOR PLAN 1. All dimensions are in imperial and metric, and measured from finish to finish excluding construction tolerances. 2. All materials, dimensions, and drawings are approximate only. 3. Information is subject to change without notice, at developer's absolute discretion. 4. Actual area may vary from the stated area. 5. Drawings not to scale. 6. All images used are for illustrative purposes only and do not represent the actual size, features, specifications, fittings, and furnishings. 7. The developer reserves the right to make revisions / alterations, at it's absolute discretion, without any liability whatsoever.





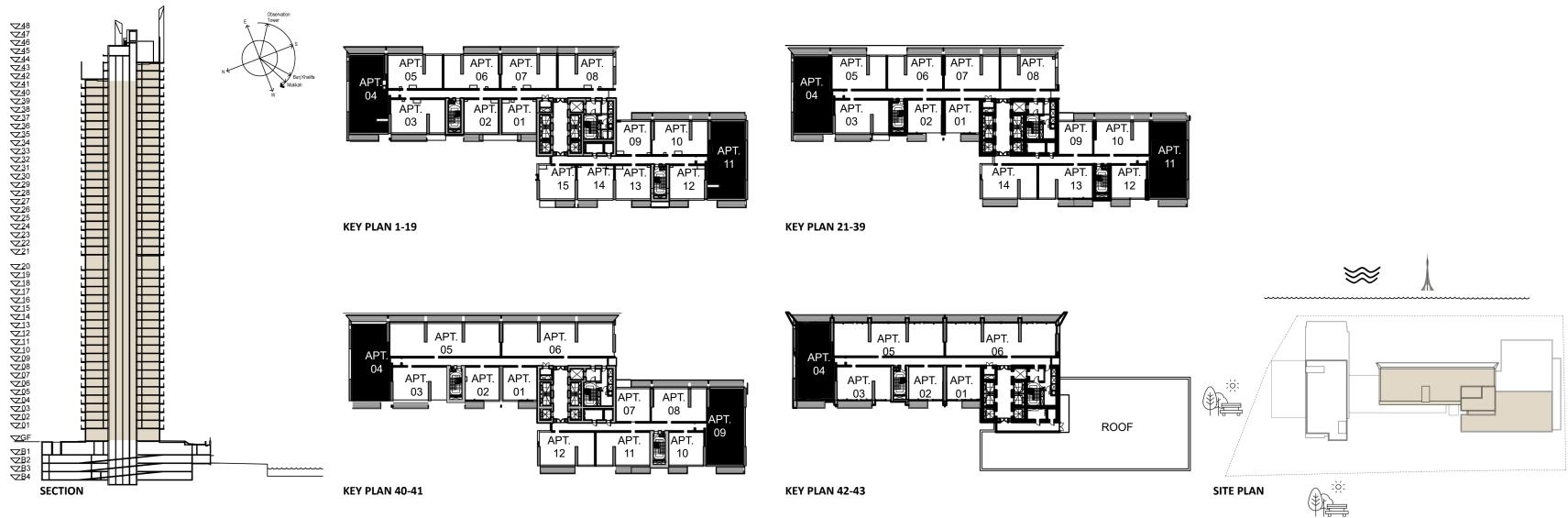




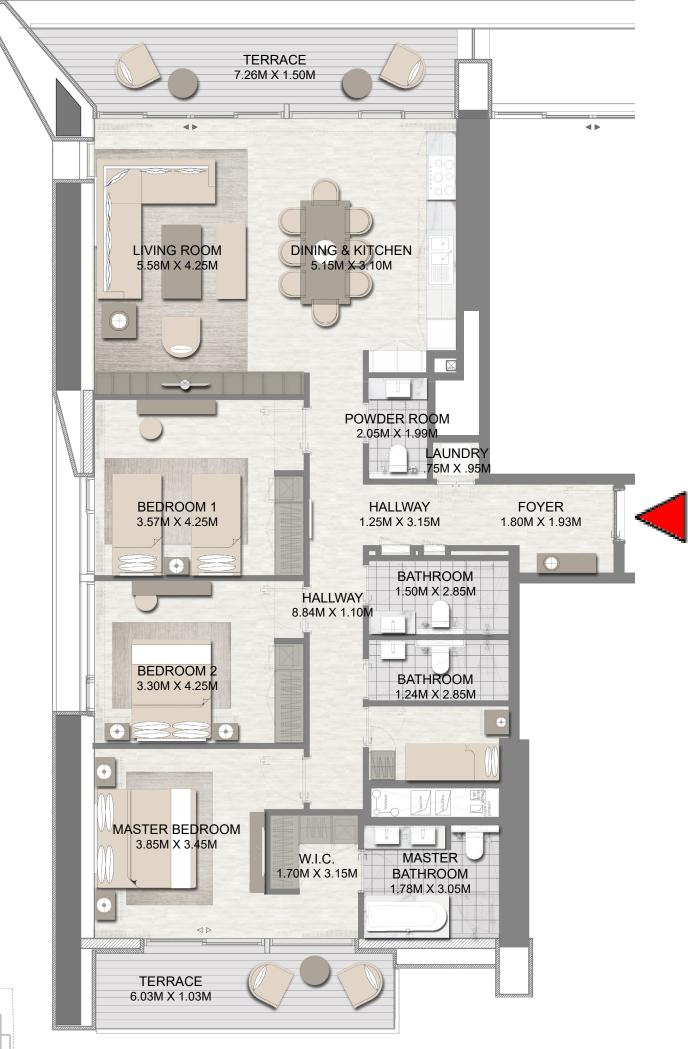
3 BEDROOM

LEVEL I TO 43

LEVEL	UNIT NO	UNIT AREA		BALCONY AREA		TOTAL AREA	
		SQM	SQFT.	SQM.	SQFT.	SQM.	SQFT.
TYPICAL 1-19	UNIT 04	143.19	1541.28	25.07	269.85	168.26	1811.13
	UNIT 11	140.61	1513.51	24.24	260.92	164.85	1774.43
TYPICAL 21-39	UNIT 04	143.19	1541.28	25.07	269.85	168.26	1811.13
	UNIT 11	140.61	1513.51	24.22	260.70	164.83	1774.21
TYPICAL 40-41	UNIT 04	143.19	1541.28	25.04	269.53	168.23	1810.81
	UNIT 09	140.61	1513.51	24.11	259.52	164.72	1773.03
TYPICAL 42-43	UNIT 04	143.21	1541.50	25.04	269.53	168.25	1811.03



FLOOR PLAN 1. All dimensions are in imperial and metric, and measured from finish to finish excluding construction tolerances. 2. All materials, dimensions, and drawings are approximate only. 3. Information is subject to change without notice, at developer's absolute discretion. 4. Actual area may vary from the stated area. 5. Drawings not to scale. 6. All images used are for illustrative purposes only and do not represent the actual size, features, specifications, fittings, and furnishings. 7. The developer reserves the right to make revisions / alterations, at it's absolute discretion, without any liability whatsoever.



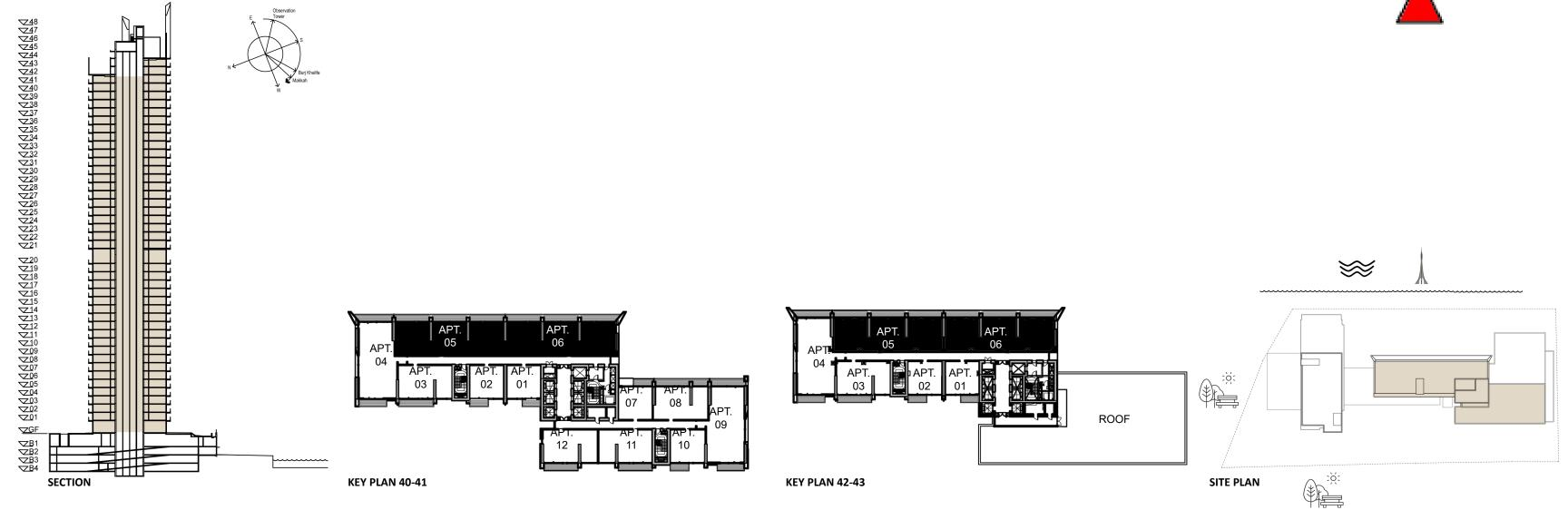


4 BEDROOM

LEVEL 40 TO 43

	UNIT NO	UNIT AREA		BALCONY AREA		TOTAL AREA	
LEVEL		SQM	SQFT.	SQM.	SQFT.	SQM.	SQFT.
TYPICAL 40-41	UNIT 05	175.99	1894.34	41.70	448.86	217.69	2343.20
TTPICAL 40-41	UNIT 06	176.38	1898.54	42.62	458.76	219.00	2357.30
TYPICAL 42-43	UNIT 05	175.99	1894.34	41.70	448.86	217.69	2343.20
TYPICAL 42-45	UNIT 06	176.38	1898.54	42.62	458.76	219.00	2357.30





FLOOR PLAN 1. All dimensions are in imperial and metric, and measured from finish to finish excluding construction tolerances. 2. All materials, dimensions, and drawings are approximate only. 3. Information is subject to change without notice, at developer's absolute discretion. 4. Actual area may vary from the stated area. 5. Drawings not to scale. 6. All images used are for illustrative purposes only and do not represent the actual size, features, specifications, fittings, and furnishings. 7. The developer reserves the right to make revisions / alterations, at it's absolute discretion, without any liability whatsoever.



