

FLOOR PLANS

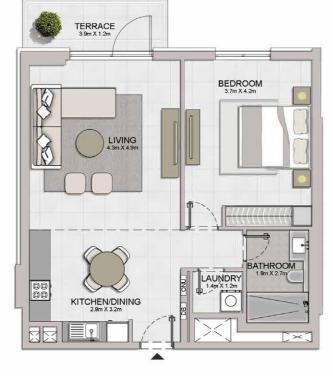
BUILDING 4

PORT DE LA MER LA SIRÈNE 2

1 BEDROOM BUILDING 4 APARTMENT TYPE 1A

DING 4 - LEVEL







UNIT NO.	100	SUITE AREA		BALCONY AREA		TOTAL AREA	
	SQM	SQFT	SQM	SQFT	SQM	SQFT	
104	67.83	730.12	6.38	68.67	74.21	798.79	

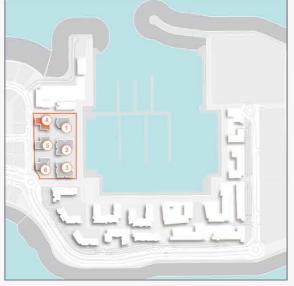
02 01

LEVEL 2

1 BEDROOM APARTMENT TYPE 1 - LEVEL 2, 3, 4, 5, 6







		SUITE AREA		CONY REA	TOTAL AREA		
	SQM	SQFT	SQM	SQFT	SQM	SQFT	
404	67.83	730.12	6.38	68.67	74.21	798.79	

UNIT NO.

204 304

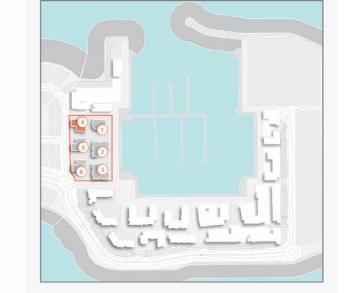
503 603

Disclaimer: Plans, details and unit orientation included are indicative only and are subject to change by the developer/seller at its sole discretion without notice and/or liability. All images, including features, finishes, furnishings, view and scale are illustrative only. Final areas, orientation, dimensions, layout and materials may differ from those stated.

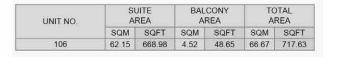
PORT DE LA MER LA SIRÈNE 2

1 BEDROOM APARTMENT TYPE 2 **BUILDING 4** - LEVEL





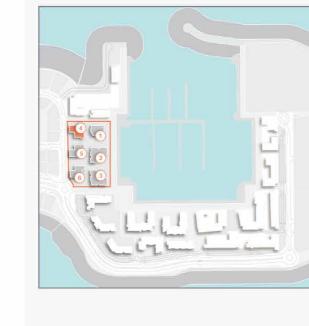




LEVEL 1

1 BEDROOM APARTM BUILDING 4 - LEVEL

APARTMENT TYPE 3



LAUNDRY 12mX L4m	BEDROOM 4.4m X 3.7m
KITCHEN/DINING	LIVING 5.fm X 4.3m
	TERRACE 42m X 1.4m

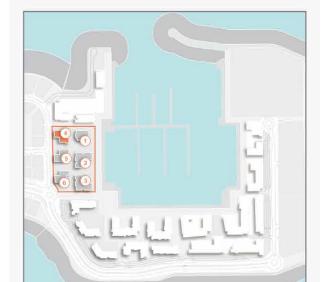
UNIT NO.		JITE REA	-	CONY	TOTAL AREA	
	SQM	SQFT	SQM	SQFT	SQM	SQFT
107	68.97	742.39	7.38	79.44	76.35	821.82

Disclaimer: Plans, details and unit orientation included are indicative only and are subject to change by the developer/seller at its sole discretion without notice and/or liability. All images, including features, finishes, furnishings, view and scale are illustrative only. Final areas, orientation, dimensions, layout and materials may differ from those stated.

PORT DE LA MER LA SIRÈNE 2







APARTMENT TYPE 4

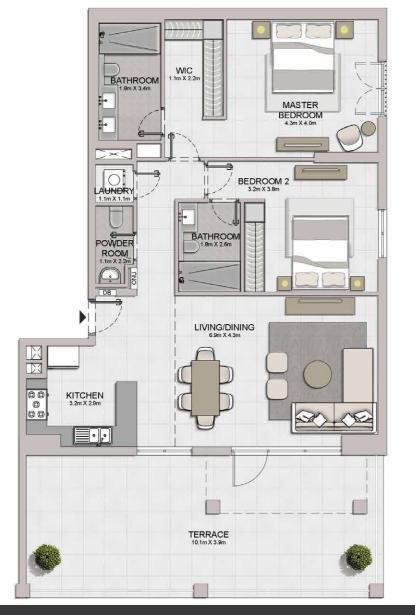
- LEVEL 2, 3, 4, 5, 6

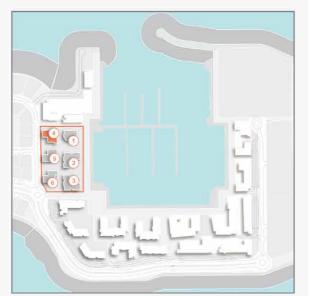
1 BEDROOM

BUILDING 4

UNIT NO.			SUITE AREA		BALCONY AREA		TOTAL AREA	
			SQM	SQFT	SQM	SQFT	SQM	SQFT
206	306	406	58.09	58.09 625.28	4.52	48.65	62.61	673.93
505	605							

2 BEDROOM APARTMENT TYPE 1A
BUILDING 4 - LEVEL 1





UNIT NO.	1 100	JITE REA		CONY REA	TOTAL AREA	
	SQM	SQFT	SQM	SQFT	SQM	SQFT
101	111.24	1197.38	41.46	446.27	152.7	1643.65

1

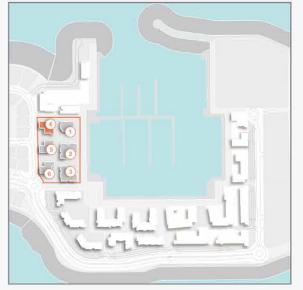


PORT DE LA MER

LA SIRÈNE 2







UNIT NO.			SUITE AREA		BALCONY AREA		TOTAL AREA	
			SQM	SQFT	SQM	SQFT	SQM	SQFT
201	301	401	111.26	1197.59	7.38	79.44	118.64	1277.03

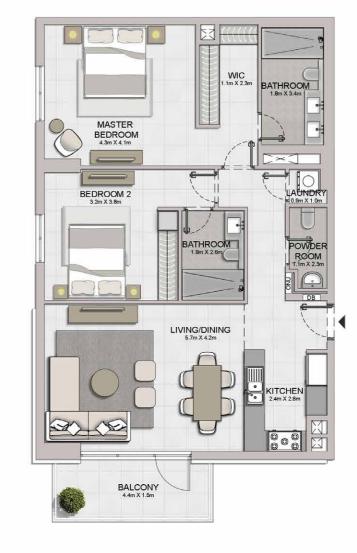
Disclaimer: Plans, details and unit orientation included are indicative only and are subject to change by the developer/seller at its sole discretion without notice and/or liability. All images, including features, finishes, furnishings, view and scale are illustrative only. Final areas, orientation, dimensions, layout and materials may differ from those stated.



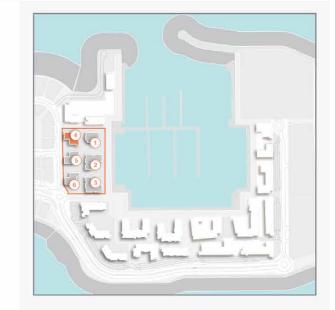
03 07 07 02 01 LEVEL 3
03 04 06 07 02 01
LEVEL 2

PORT DE LA MER

LA SIRÈNE 2







UNIT NO.			SUITE AREA		BALCONY AREA		AREA	
		SQM	SQFT	SQM	SQFT	SQM	SQFT	
202	302	402	103.79	1117.19	8.33	89.66	112.12	1206.85



SUITE BALCONY AREA TOTAL SQM SQFT SQM SQFT SQM SQFT 103.79 1117.19 33.77 363.50 137.56 1480.68

Disclaimer: Plans, details and unit orientation included are indicative only and are subject to change by the developer/seller at its sole discretion without notice and/or liability. All images, including features, finishes, furnishings, view and scale are illustrative only. Final areas, orientation, dimensions, layout and materials may differ from those stated.

KITCHEN 2.4m X 2.8m

LIVING/DINING 5.7m X 4.2m

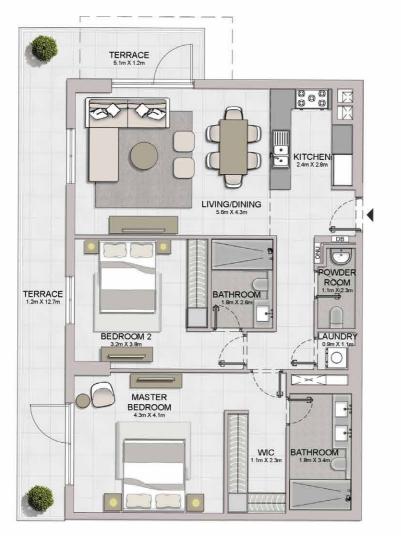
TERRACE 8.2m X 3.8m

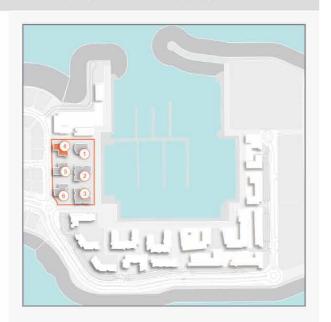
MASTER BEDROOM 4.3m X 4.1m

BEDROOM 2

LEVEL 1

2 BEDROOM APARTMENT TYPE 3A
BUILDING 4 - LEVEL 1

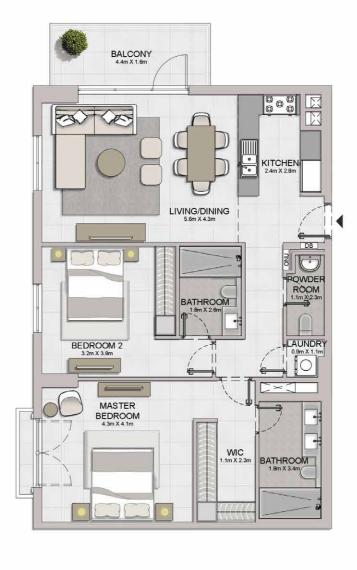




UNIT NO.	250	JITE REA	-200	CONY REA	TOTAL AREA	
	SQM	SQFT	SQM	SQFT	SQM	SQFT
103	103.73	1116.54	26.2	282.01	129.93	1398.55

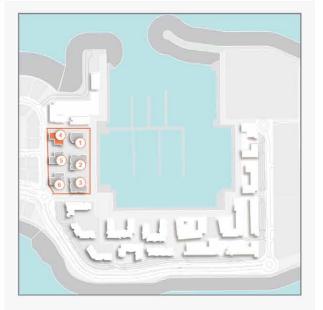
PORT DE LA MER LA SIRÈNE 2





2 BEDROOM APART BUILDING 4 - LEVE

APARTMENT TYPE 3
- LEVEL 2, 3, 4, 5, 6

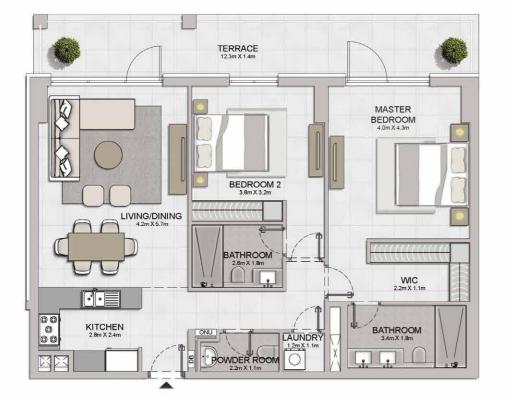


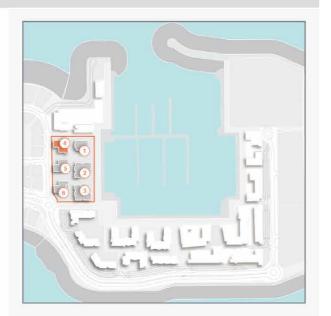
UNIT NO.		SUITE AREA		BALCONY AREA		TOTAL AREA		
		SQM	SQFT	SQM	SQFT	SQM	SQFT	
203	303	403	103.97	103.97 1119.12	9.88	106.35	113.85	1225.47
502	602				9.00			

Disclaimer: Plans, details and unit orientation included are indicative only and are subject to change by the developer/seller at its sole discretion without notice and/or liability. All images, including features, finishes, furnishings, view and scale are illustrative only. Final areas, orientation, dimensions, layout and materials may differ from those stated.

LEVEL 1

2 BEDROOM APARTMENT TYPE 4A
BUILDING 4 - LEVEL 1






UNIT NO.		SUITE		BALCONY AREA		TOTAL AREA	
	SQM	SQFT	SQM	SQFT	SQM	SQFT	
105	103.92	1118.59	21.68	233.36	125.60	1351.95	

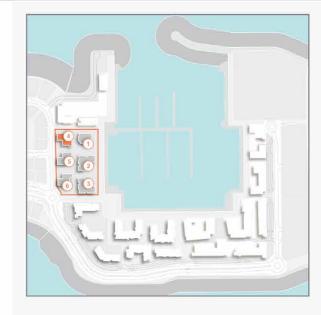
Disclaimer: Plans, details and unit orientation included are indicative only and are subject to change by the developer/seller at its sole discretion without notice and/or liability. All images, including features, finishes, furnishings, view and scale are illustrative only. Final areas, orientation, dimensions, layout and materials may differ from those stated.

PORT DE LA MER LA SIRÈNE 2









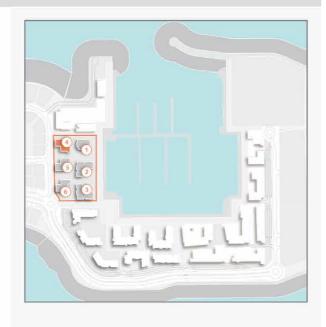
ı	JNIT NO).	1 57	JITE REA		CONY REA	TOTAL AREA		
			SQM	SQFT	SQM	SQFT	SQM	SQFT	
205	305	405	104.13	1120.85	7.38	79.44	111.51	1200 28	
504	604		104.13	1120.00	1.30	19.44	111.51	1200.20	

2 BEDROOM BUILDING 4

APARTMENT TYPE 5 - LEVEL 2, 3, 4, 5, 6







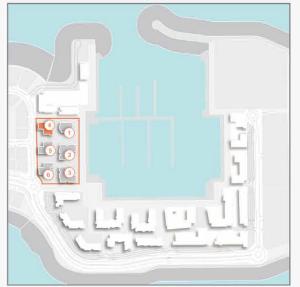
Ţ	JNIT NO).		SUITE AREA		CONY REA		TAL REA
			SQM	SQFT	SQM	SQFT	SQM	SQFT
207	307	407	104.43	1124.08	7.38	79.44	111.81	1203.51
	606		104.43	1124.00	1.30	79.44	111.01	1203.51
506		104.37	1123.43	7.38	79.44	111.75	1202.87	

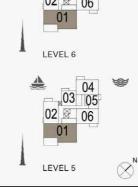
Disclaimer: Plans, details and unit orientation included are indicative only and are subject to change by the developer/seller at its sole discretion without notice and/or liability. All images, including features, finishes, furnishings, view and scale are illustrative only. Final areas, orientation, dimensions, layout and materials may differ from those stated.

PORT DE LA MER LA SIRÈNE 2

3 BEDROOM APARTMENT TYPE 1 **BUILDING 4** - LEVEL 5, 6







UNIT NO.	1000	SUITE AREA		CONY	AREA	
	SQM	SQFT	SQM	SQFT	SQM	SQFT
501	180.72	1945.25	34.86	375.23	215.58	2320.48
601	180.59	1943.85	34.86	375.23	215.45	2319.08

FLOOR PLANS

BUILDING 5

PORT DE LA MER LA SIRÈNE 2

1 BEDROOM

APARTMENT TYPE 1A

BUILDING 5










UNIT NO.	72	JITE REA		CONY REA	TOTAL AREA	
	SQM	SQFT	SQM	SQFT	SQM	SQFT
103	67.83	730.12	4.52	48.65	72.35	778.77

and scale are illustrative only. Final areas, orientation, dimensions, layout and materials may differ from those stated.

1 BEDROOM APARTMENT TYPE 1
BUILDING 5 - LEVEL 2, 3, 4, 5, 6







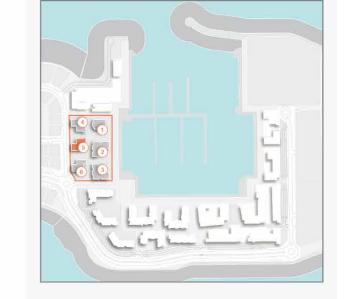
3	JNIT NO).	SUITE AREA		BALCONY AREA		TOTAL AREA	
			SQM	SQFT	SQM	SQFT	SQM	SQFT
204	304	404	67.83	730.12	4.52	48.65	72.35	778 77
504 604		07.03	130.12	4.52	40.00	12.50	110.11	

Disclaimer: Plans, details and unit orientation included are indicative only and are subject to change by the developer/seller at its sole discretion without notice and/or liability. All images, including features, finishes, furnishings, view and scale are illustrative only. Final areas, orientation, dimensions, layout and materials may differ from those stated.

PORT DE LA MER LA SIRÈNE 2

1 BEDROOM APARTMENT TYPE 2A
BUILDING 5 - LEVEL 1







UNIT NO.	1950	JITE REA	BALCONY AREA		TOTAL AREA		
	SQM	SQFT	SQM	SQFT	SQM	SQFT	
104	68.94	742.06	8.42	90.63	77.36	832.70	

1 BEDROOM A BUILDING 5 - I

APARTMENT TYPE 2 - LEVEL 2, 3, 4, 5







LEVEL 2





l	JNIT NO),	756	SUITE AREA		BALCONY AREA		TOTAL AREA	
		SQM	SQFT	SQM	SQFT	SQM	SQFT		
205	5 305 405		20.04	740.00	0.40	00.00	77.00	832 70	
505		68.94	742.06	8.42	90.63	77.36	032.70		







UNIT NO.	- 1	JITE REA	BALCONY AREA		TOTAL AREA	
	SQM	SQFT	SQM	SQFT	SQM	SQFT
105	68.9	741.63	8.42	90.63	77.32	832.27

Disclaimer: Plans, details and unit orientation included are indicative only and are subject to change by the developer/seller at its sole discretion without notice and/or liability. All images, including features, finishes, furnishings, view and scale are illustrative only. Final areas, orientation, dimensions, layout and materials may differ from those stated.


LEVEL 5

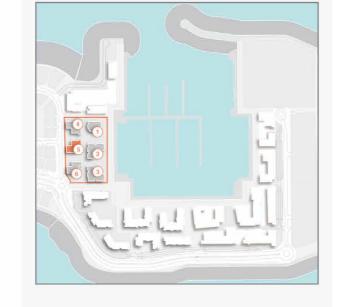
LEVEL 4

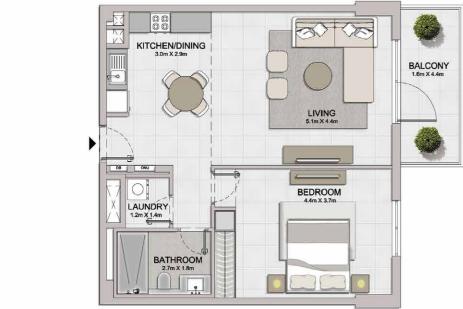
LEVEL 3

LEVEL 2

1 BEDROOM APARTMENT TYPE 3
BUILDING 5 - LEVEL 2, 3, 4, 5







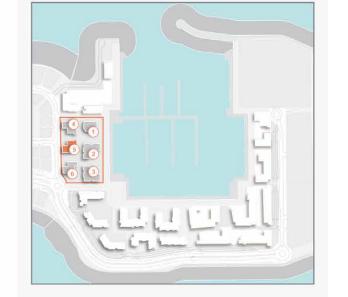
3	JNIT NO)		JITE REA		CONY REA	TOTAL AREA	
		SQM	SQFT	SQM	SQFT	SQM	SQFT	
206	306	406	68.9	741.63	8 42	90.63	77.32	832 27
	506		00.9	741.03	0.42	90.03	11.32	032.21

Disclaimer: Plans, details and unit orientation included are indicative only and are subject to change by the developer/seller at its sole discretion without notice and/or liability. All images, including features, finishes, furnishings, view and scale are illustrative only. Final areas, orientation, dimensions, layout and materials may differ from those stated.

PORT DE LA MER LA SIRÈNE 2

1 BEDROOM APARTMENT TYPE 4A
BUILDING 5 - LEVEL 1



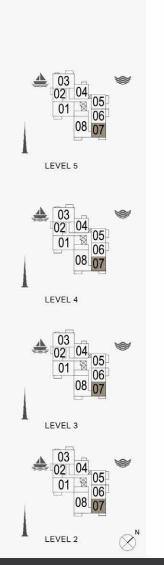




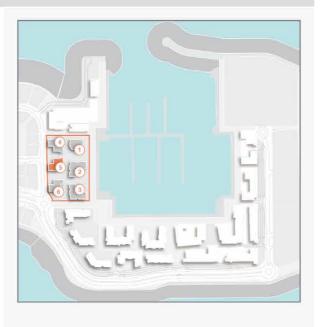
UNIT NO.	SUITE		70.00	CONY REA	TOTAL AREA	
	SQM	SQFT	SQM	SQFT	SQM	SQFT
106	68.82	740.77	6.37	68.57	75.19	809.34

1 BEDROOM **BUILDING 5** - LEVEL 2, 3, 4, 5

APARTMENT TYPE 4





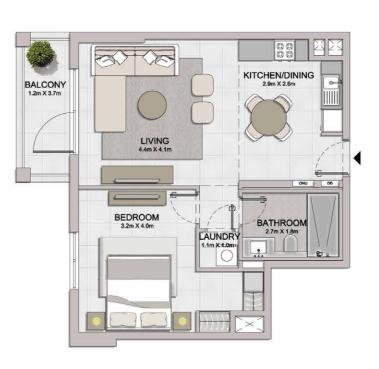


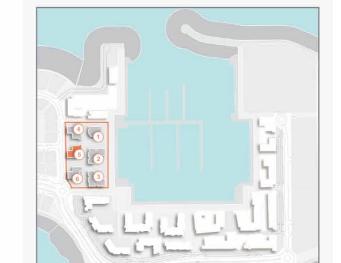
1	JNIT NO)_	SUITE		BALCONY AREA		TOTAL AREA	
		SQM	SQFT	SQM	SQFT	SQM	SQFT	
207	307	407	00.05	740.47	5.55	50.74	745	004.04
507		68.95	742.17	5.55	59.74	74.5	801.9	

Disclaimer: Plans, details and unit orientation included are indicative only and are subject to change by the developer/seller at its sole discretion without notice and/or liability. All images, including features, finishes, furnishings, view and scale are illustrative only. Final areas, orientation, dimensions, layout and materials may differ from those stated.

PORT DE LA MER LA SIRÈNE 2







APARTMENT TYPE 5

- LEVEL 2, 3, 4, 5, 6

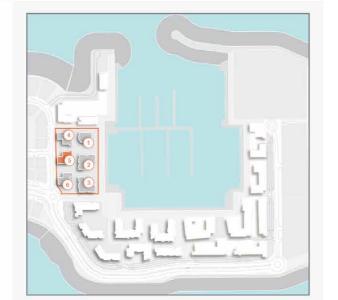
1 BEDROOM

BUILDING 5

1	ON TINU	UNIT NO.		JITE REA	BALCONY AREA		TOTAL AREA	
			SQM	SQFT	SQM	SQFT	SQM	SQFT
202	302	402	58.09	625.28	5.55	59 74	63.64	685.02
502	602		36.09	023.20	3.33	39.14	03.04	

2 BEDROOM BUILDING 5

APARTMENT TYPE 1
- LEVEL 1



LIVING/DINING 4.3m X,5.7m	2.8m X 1.8m	MASTER BEDROOM 4.0m x 4.3m
	BEDROOM 2 3.8m X 3.2m	

KITCHEN 3.1m X 2.4m 0.9m X 1.1m

BATHROOM

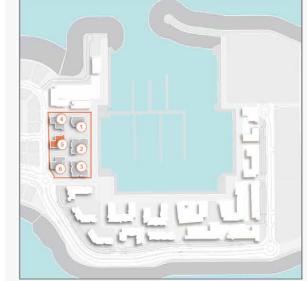
UNIT NO.	1000	JITE REA		CONY	TOTAL AREA	
	SQM	SQFT	SQM	SQFT	SQM	SQFT
101	104.48	1124.61	7.38	79.44	111.86	1204.05

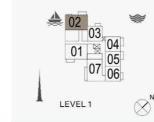
Disclaimer: Plans, details and unit orientation included are indicative only and are subject to change by the developer/seller at its sole discretion without notice and/or liability. All images, including features, finishes, furnishings, view and scale are illustrative only. Final areas, orientation, dimensions, layout and materials may differ from those stated.

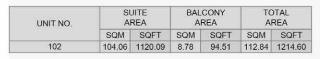
PORT DE LA MER LA SIRÈNE 2











2 BEDROOM APARTMENT TYPE 2
BUILDING 5 - LEVEL 2, 3, 4, 5, 6

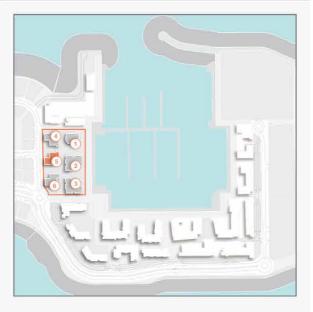


LEVEL 4

LEVEL 3

LEVEL 2

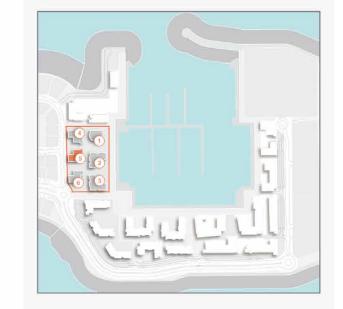


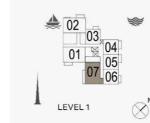



UNIT NO.			JITE REA	BALCONY AREA		TOTAL AREA		
			SQM	SQFT	SQM	SQFT	SQM	SQFT
203	303	403	104.13 113	1120.85	8.81	94.83	112.94	1215.68
503	603			1120.00	0.01			

PORT DE LA MER LA SIRÈNE 2 2 BEDROOM APARTMENT TYPE 3A
BUILDING 5 - LEVEL 1









Disclaimer: Plans, details and unit orientation included are indicative only and are subject to change by the developer/seller at its sole discretion without notice and/or liability. All images, including features, finishes, furnishings, view and scale are illustrative only. Final areas, orientation, dimensions, layout and materials may differ from those stated.

LEVEL 2

2 BEDROOM **BUILDING 5** - LEVEL 2, 3, 4, 5

APARTMENT TYPE 3





UNIT NO.		100	JITE REA		CONY	1700	TAL REA	
		SQM	SQFT	SQM	SQFT	SQM	SQFT	
208	308	408	444.04	1.31 1198.13	0 754	00.04	440.00	4070.07
508		111.31	1198,13	1.51	7.51 80.84		1278.97	

Disclaimer: Plans, details and unit orientation included are indicative only and are subject to change by the developer/seller at its sole discretion without notice and/or liability. All images, including features, finishes, furnishings, view and scale are illustrative only. Final areas, orientation, dimensions, layout and materials may differ from those stated.

PORT DE LA MER LA SIRÈNE 2









UNIT NO:			170	JITE REA	57.0357	CONY REA	155	TAL REA
			SQM	SQFT	SQM	SQFT	SQM	SQFT
201	301	401	104.40	1.48 1124.61	7 38	79.44	111.86	1204.05
501	601		104.40		1.30			

LEVEL 6

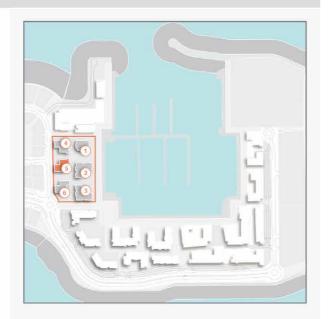
2 BEDROOM BUILDING 5 - LEVEL

APARTMENT TYPE 5



POWDER ROOM 1.1m/X 2.3m

LAUNDRY 0.9 m X 1.1m



UNIT NO.	1 175	SUITE AREA		BALCONY AREA		TOTAL	
	SQM	SQFT	SQM	SQFT	SQM	SQFT	
605	104.11	1120.63	8.42	90.63	112.53	1211.26	

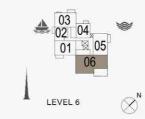
Disclaimer: Plans, details and unit orientation included are indicative only and are subject to change by the developer/seller at its sole discretion without notice and/or liability. All images, including features, finishes, furnishings, view and scale are illustrative only. Final areas, orientation, dimensions, layout and materials may differ from those stated.

PORT DE LA MER LA SIRÈNE 2









UNIT NO.	1.77	SUITE AREA		CONY REA	TOTAL AREA	
	SQM	SQFT	SQM	SQFT	SQM	SQFT
606	180.67	1944.72	35.3	379.97	215.97	2324.68

FLOOR PLANS

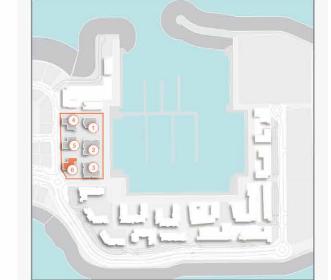
BUILDING 6

PORT DE LA MER LA SIRÈNE 2

1 BEDROOM

APARTMENT TYPE 1

BUILDING 6 - LEVEL





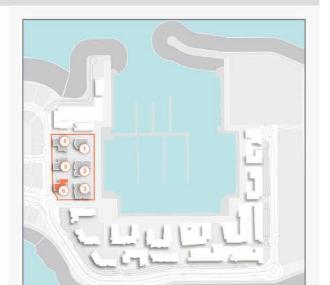


UNIT NO.	1000	JITE REA		CONY	TOTAL AREA	
	SQM	SQFT	SQM	SQFT	SQM	SQFT
101	68.97	742.39	7.47	80.41	76.44	822.79

and scale are illustrative only. Final areas, orientation, dimensions, layout and materials may differ from those stated.

1 BEDROOM BUILDING 6

APARTMENT TYPE 2
- LEVEL 1

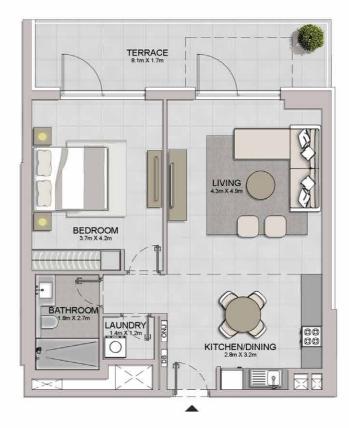


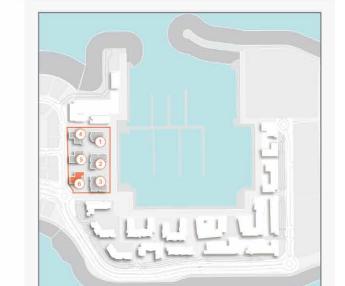
TERRACE 1.3m x 2.7m		KITCHEN/DINING 2.8m X 2.9m
	LIVING 4.5m x 4.4m BEDROOM 3.8m x 3.7m	LAUNDRY 1.0m X 1,4m
		BATHROOM 27m X 1.8m

UNIT NO.	756	JITE REA	FEX.1315	CONY REA	TOTAL AREA	
	SQM	SQFT	SQM	SQFT	SQM	SQFT
102	62.15	668.98	4.58	49.30	66.73	718.28

Disclaimer: Plans, details and unit orientation included are indicative only and are subject to change by the developer/seller at its sole discretion without notice and/or liability. All images, including features, finishes, furnishings, view and scale are illustrative only. Final areas, orientation, dimensions, layout and materials may differ from those stated.

PORT DE LA MER LA SIRÈNE 2






- LEVEL

APARTMENT TYPE 3A


1 BEDROOM

BUILDING 6

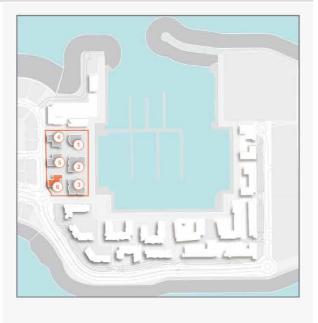




1 BEDROOM APARTMENT TYPE 3
BUILDING 6 - LEVEL 2, 3, 4, 5, 6





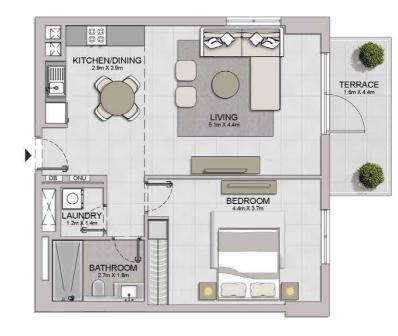


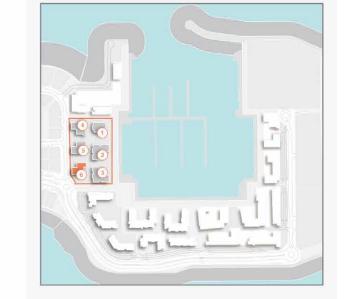
UNIT NO.		1000	JITE REA	BALCONY AREA		TOTAL AREA		
			SQM	SQFT	SQM	SQFT	SQM	SQFT
204	304	404	07.00	07.00 700.40	4.58	49.30	72.41	779 41
504	604		67.83	730.12	4.56			119.41

Disclaimer: Plans, details and unit orientation included are indicative only and are subject to change by the developer/seller at its sole discretion without notice and/or liability. All images, including features, finishes, furnishings, view and scale are illustrative only. Final areas, orientation, dimensions, layout and materials may differ from those stated.

PORT DE LA MER LA SIRÈNE 2

1 BEDROOM APARTMENT TYPE 4A
BUILDING 6 - LEVEL 1







UNIT NO.	7.1	JITE REA		CONY REA	TOTAL AREA	
	SQM	SQFT	SQM	SQFT	SQM	SQFT
105	68.94	742.06	8.42	90.63	77.36	832.70

LEVEL 4

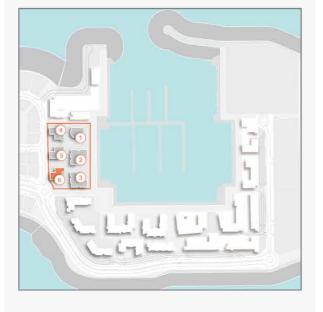
LEVEL 3

LEVEL 2

1 BEDROOM **BUILDING 6** - LEVEL

APARTMENT TYPE 4 2, 3, 4





ONY EA	TOTAL AREA		
SQFT	SQM	SQFT	
90.63	77.36	832.70	

SUITE SQM SQFT SQM 205 305 405 68.94 742.06 8.42

Disclaimer: Plans, details and unit orientation included are indicative only and are subject to change by the developer/seller at its sole discretion without notice and/or liability. All images, including features, finishes, furnishings, view and scale are illustrative only. Final areas, orientation, dimensions, layout and materials may differ from those stated.

PORT DE LA MER LA SIRÈNE 2

1 BEDROOM APARTMENT TYPE 5A **BUILDING 6** - LEVEL



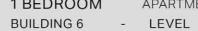




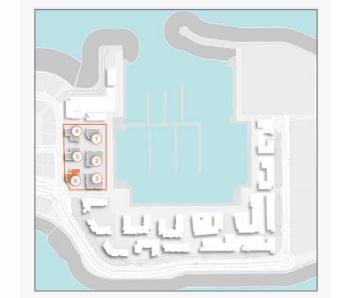
UNIT NO.	100	JITE REA	1/10/20/2007	CONY REA	TOTAL AREA		
	SQM	SQFT	SQM	SQFT	SQM	SQFT	
106	68.9	741.63	8.42	90.63	77.32	832.27	

1 BEDROOM

APARTMENT TYPE 5



2, 3, 4



03 02 01 06 08 07 LEVEL 4	
03 02 04 05 01 08 07 LEVEL 3	
03 02 04 05 01 06 08 07 LEVEL 2	

UNIT NO.			SUITE AREA		BALCONY AREA		TOTAL AREA	
			SQM	SQFT	SQM	SQFT	SQM	SQFT
206	306	406	68.9	741.63	8.42	90.63	77.32	832.27

Disclaimer: Plans, details and unit orientation included are indicative only and are subject to change by the developer/seller at its sole discretion without notice and/or liability. All images, including features, finishes, furnishings, view and scale are illustrative only. Final areas, orientation, dimensions, layout and materials may differ from those stated.

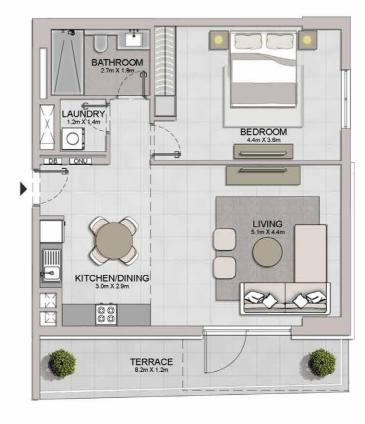
BEDROOM

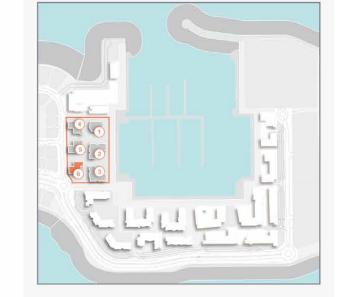
BALCONY 1.6m X 4.4m

KITCHEN/DINING 3.0m X 2.9m

PORT DE LA MER LA SIRÈNE 2









UNIT NO.	17.0	JITE REA	5200	CONY REA	TOTAL AREA		
	SQM	SQFT	SQM	SQFT	SQM	SQFT	
107	68.95	742.17	13.3	143.16	82.25	885.33	

LEVEL 4

LEVEL 3

LEVEL 2

1 BEDROOM APARTMI BUILDING 6 - LEVEL

APARTMENT TYPE 6
LEVEL 2, 3, 4



BATHROOM

KITCHEN/DINING 3.0m X 2.9m

LAUNDRY 1.2m X 1.4m



UNIT NO.		277	SUITE AREA		BALCONY AREA		TOTAL AREA	
			SQM	SQFT	SQM	SQFT	SQM	SQFT
207	307	407	68.95	742.17	6.84	73.63	75.79	815.80

Disclaimer: Plans, details and unit orientation included are indicative only and are subject to change by the developer/seller at its sole discretion without notice and/or liability. All images, including features, finishes, furnishings, view and scale are illustrative only. Final areas, orientation, dimensions, layout and materials may differ from those stated.

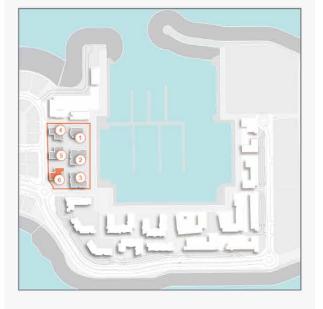
BALCONY 4.2m X 1.3m

PORT DE LA MER LA SIRÈNE 2



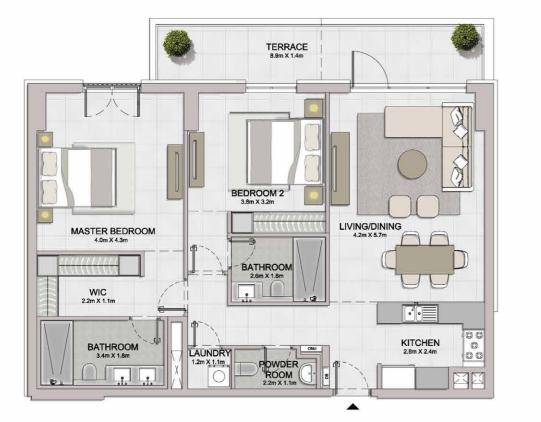


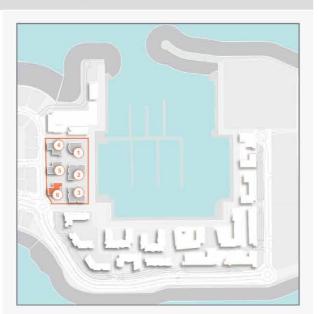




į	JNIT NO	i.	1733	JITE REA	BALCONY AREA		17007	TAL REA
			SQM	SQFT	SQM	SQFT	SQM	SQFT
202	302	402	58.09	625.28	4.58	49.30	62.67	674.57
502	602		56.09		4.08			

2 BEDROOM APARTMENT TYPE 1A
BUILDING 6 - LEVEL 1




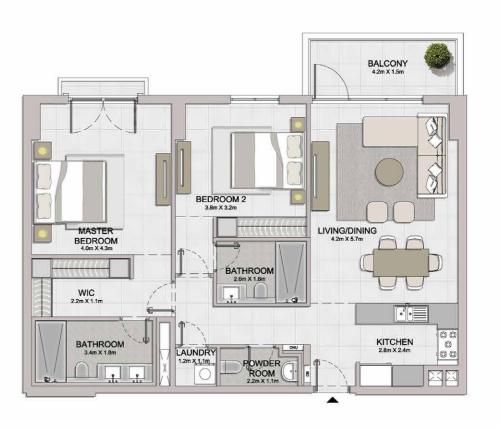


UNIT NO.	1	JITE REA	BALCONY AREA		TOTAL AREA	
	SQM	SQFT	SQM	SQFT	SQM	SQFT
103	104.06	1120.09	15.51	166.95	119.57	1287.04

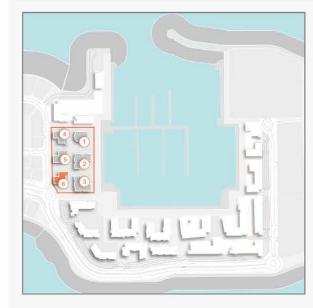
Disclaimer: Plans, details and unit orientation included are indicative only and are subject to change by the developer/seller at its sole discretion without notice and/or liability. All images, including features, finishes, furnishings, view and scale are illustrative only. Final areas, orientation, dimensions, layout and materials may differ from those stated.

PORT DE LA MER LA SIRÈNE 2



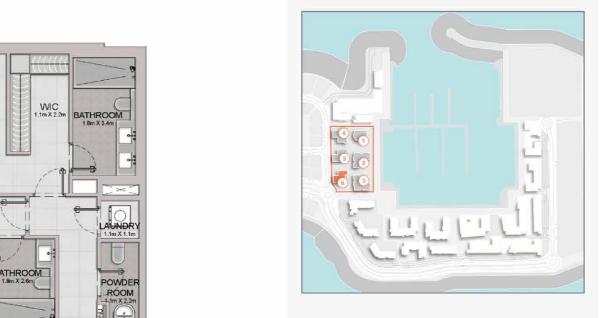






UNIT NO.		1 50	JITE REA		CONY REA	1,000	TAL REA	
			SQM	SQFT	SQM	SQFT	SQM	SQFT
203	303	403	104.14	1120.95	9.76	105.06	113.90	1226.01
	503		104.13	1120.85	9.76	105.06	113.89	1225.90
	603		104.13	1120.85	9.77	105.16	113.90	1226.01

2 BEDROOM APARTMENT TYPE 2A
BUILDING 6 - LEVEL 1



03 02 04 01 08 06 08	TE 9.4
LEVEL 1	

MASTER BEDROOM 4.3m x 4.0m

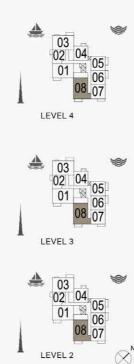
BEDROOM 2

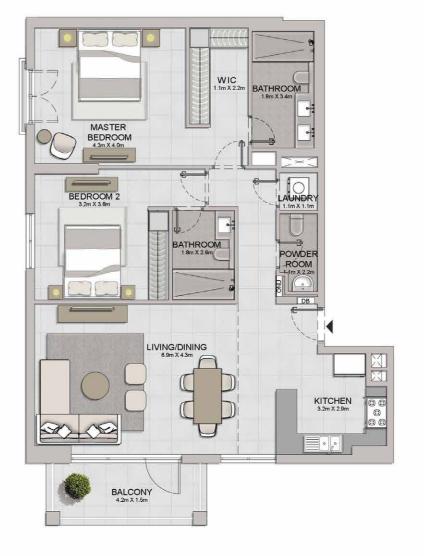
UNIT NO.	1 25	JITE REA	928000	CONY	TOTAL AREA	
	SQM	SQFT	SQM	SQFT	SQM	SQFT
108	111.31	1198.13	17.02	183.20	128.33	1381.33

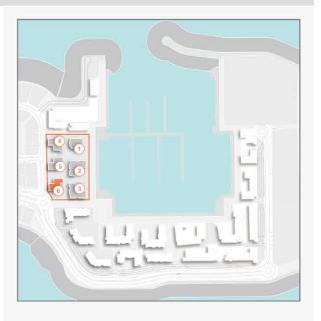
PORT DE LA MER LA SIRÈNE 2











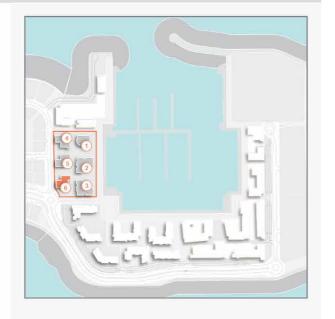
UNIT NO.		SUITE AREA		BALCONY AREA		TOTAL AREA		
			SQM	SQFT	SQM	SQFT	SQM	SQFT
208	308	408	111.31	1198.13	7.38	79.44	118.69	1277.57

Disclaimer: Plans, details and unit orientation included are indicative only and are subject to change by the developer/seller at its sole discretion without notice and/or liability. All images, including features, finishes, furnishings, view and scale are illustrative only. Final areas, orientation, dimensions, layout and materials may differ from those stated.

KITCHEN 3.2m X 2.9m



2 BEDROOM APARTMENT TYPE 3 BUILDING 6 - LEVEL 2, 3, 4, 5, 6



UNIT NO.			SUITE AREA		BALCONY AREA		TOTAL AREA	
			SQM	SQFT	SQM	SQFT	SQM	SQFT
201	301	401	104.48	1124.61	7.38	79.44	111.86	1204.05
501	601							

Disclaimer: Plans, details and unit orientation included are indicative only and are subject to change by the developer/seller at its sole discretion without notice and/or liability. All images, including features, finishes, furnishings, view and scale are illustrative only. Final areas, orientation, dimensions, layout and materials may differ from those stated.

LAUNDRY

BATHROOM

BEDROOM 2 3.8m x 3.2m

BATHROOM

2.2m X 1.1m

BEDROOM 4.0m X 4.3m

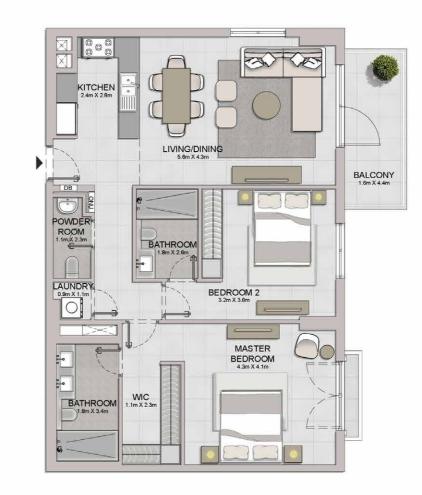
KITCHEN 3.0m X 2.4m

LIVING/DINING 4.3m × 5.7m

BALCONY

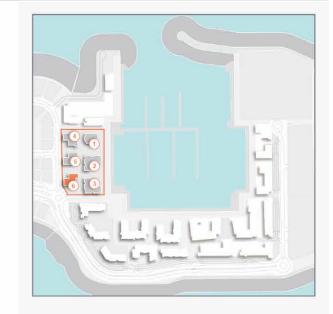
PORT DE LA MER LA SIRÈNE 2

LEVEL 5





5,6



UNIT NO.	SUITE AREA		BALCONY AREA		TOTAL AREA	
	SQM	SQFT	SQM	SQFT	SQM	SQFT
505	104.19	1121.49	9.80	105.49	113.99	1226.98
605	104.13	1120.85	9.85	106.02	113.98	1226.87

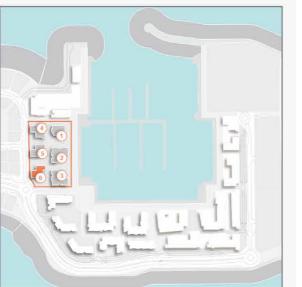
BEDROOM 2 4.0m × 4.0m

3 BEDROOM

APARTMENT TYPE 1

BUILDING 6 - LEVEL





03 02 01 05 06
LEVEL 6
03 04 05 05
LEVEL 5

UNIT NO.	10.555	JITE REA	BALCONY AREA		TOTAL AREA	
Salar Sa	SQM	SQFT	SQM	SQFT	SQM	SQFT
506	180.51	1942.99	34.98	376.52	215.49	2319.52
606	180.44	1942.24	34.97	376.41	215.41	2318.65