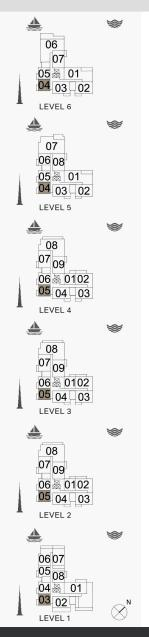
PORT MER LA SIRÈNE

FLOOR PLANS

BUILDING 2





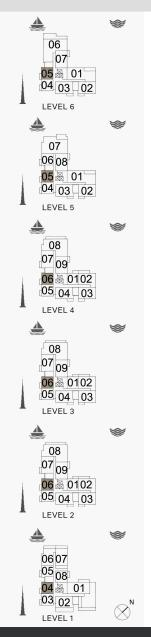
1 BEDROOM
BUILDING 2 -

APARTMENT TYPE 1

LEVEL 1, 2, 3, 4, 5, 6

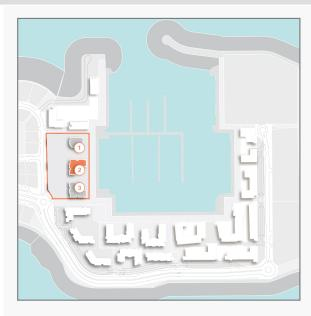


U	UNIT NO.		SUITE AREA		BALCONY AREA		TOTAL AREA	
			SQM	SQFT	SQM	SQFT	SQM	SQFT
	103							
205	305	405	68.53	737.65	5.55	59.74	74.08	797.39
504	504 604							



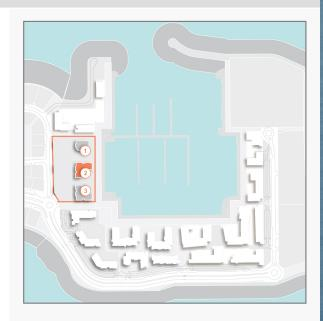






UNIT NO.		SUITE AREA		BALCONY AREA		TOTAL AREA		
		SQM	SQFT	SQM	SQFT	SQM	SQFT	
104	206	306	69.10	743.79	5.55	59.74	74 65	803 53
406	505	605	03.10		3.33	33.74	74.00	000.00

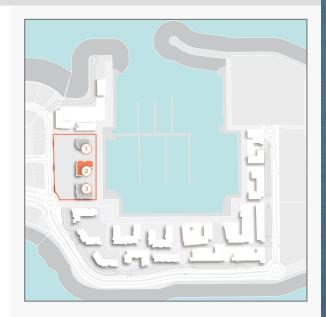


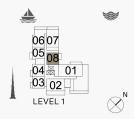


	UNIT NO.		SUITE AREA		BALCONY AREA		TOTAL AREA	
			SQM	SQFT	SQM	SQFT	SQM	SQFT
105	506		69.39	746.91	7.38	79.44	76.77	826.35



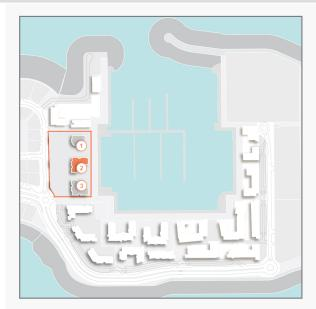


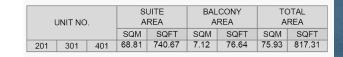




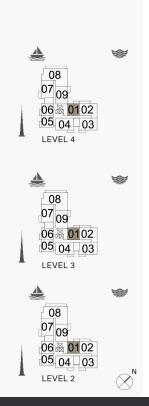
UNIT NO.	SUITE AREA		BALCONY AREA		TOTAL AREA	
	SQM	SQFT	SQM	SQFT	SQM	SQFT
108	68.87	741.31	7.68	82.67	76.55	823.98

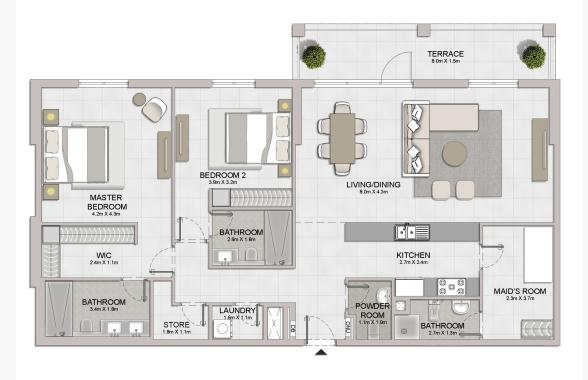
DING 2 - LEVEL

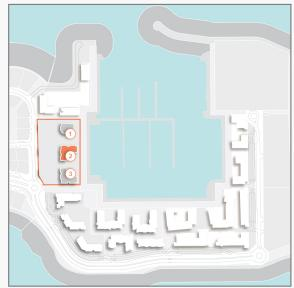


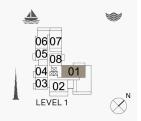










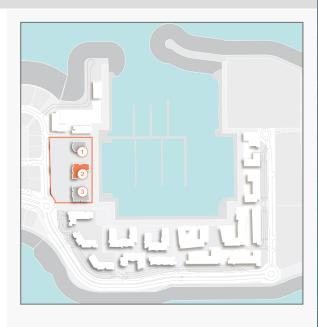


		SUITE AREA		BAL	.CONY	TOTAL	
	UNIT NO.			AREA		AREA	
		SQM	SQFT	SQM	SQFT	SQM	SQFT
	101	139.61	1502.76	14.02	150.91	153.63	1653.67

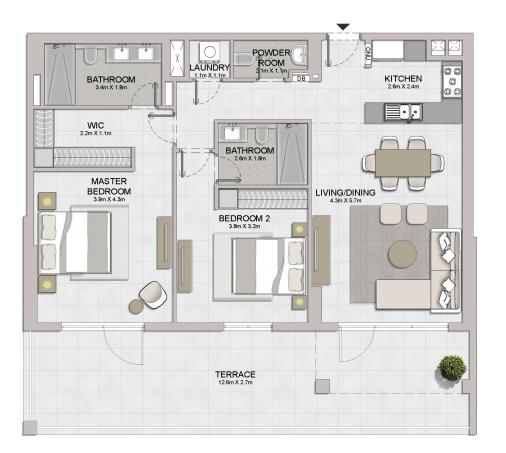


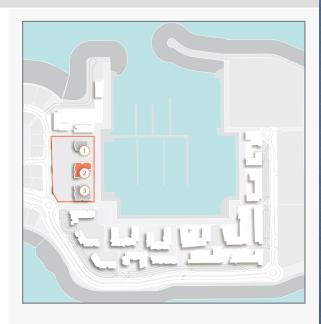


2 BEDROOM APARTMENT TYPE 2
BUILDING 2 - LEVEL 2, 3, 4, 5, 6

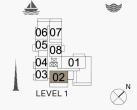


L	UNIT NO.		SUITE AREA		BALCONY AREA		TOTAL AREA	
			SQM	SQFT	SQM	SQFT	SQM	SQFT
204	304	404	105 15	1131.83	7 38	79.44	112 53	1211.27
503			103.13	1131.03	7.50	13.44	112.55	1211.21
603			105.20	1132.37	7.38	79.44	112.58	1211.81

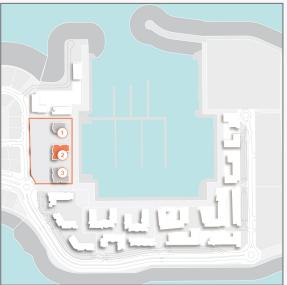


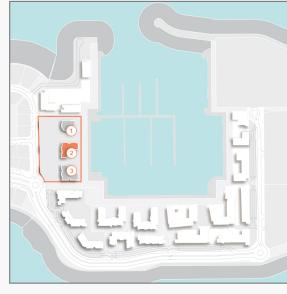


	UNIT NO.	SUITE AREA		BALCONY AREA		TOTAL AREA	
		SQM	SQFT	SQM	SQFT	SQM	SQFT
	102	104.88	1128.92	37.68	405.59	142.56	1534.51

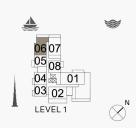


LEVEL





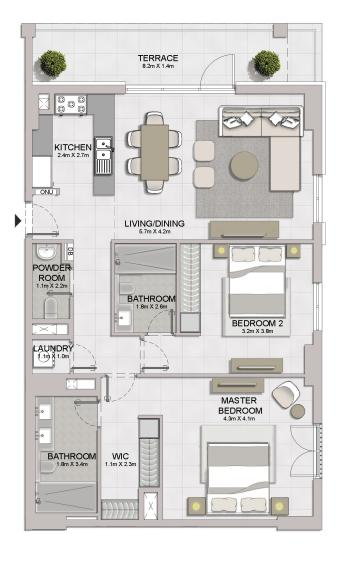
TERRACE 8.7m X 1.5m
KITCHEN 2.4m X 2.8m
BEDROOM 2 3.2m x 3.9m BEDROOM 2 1.1m x 0.5m
MASTER BEDROOM 4.3m x 4.1m WIC 1.1m x 2.3m 1.9m x 3.4m

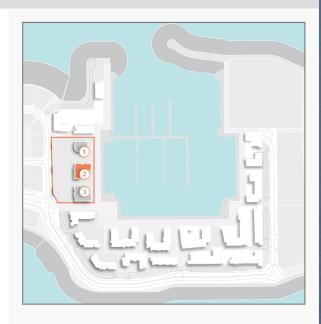


	UNIT NO.	SUITE AREA		BALCONY AREA		TOTAL AREA	
		SQM	SQFT	SQM	SQFT	SQM	SQFT
	106	103.74	1116.65	15.27	164.37	119.01	1281.02

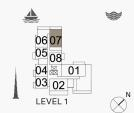
NG 2 - LEVEL

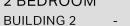
VEL






UNIT NO.	SUITE AREA		BALCONY AREA		TOTAL AREA	
	SQM	SQFT	SQM	SQFT	SQM	SQFT
107	104.03	1119.77	14.41	155.11	118.44	1274.88



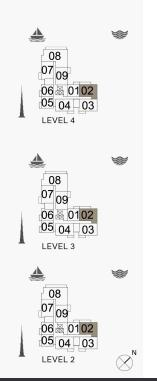




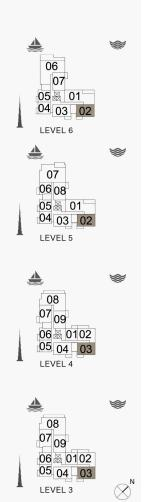




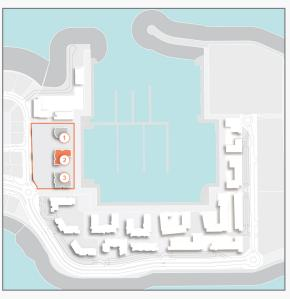






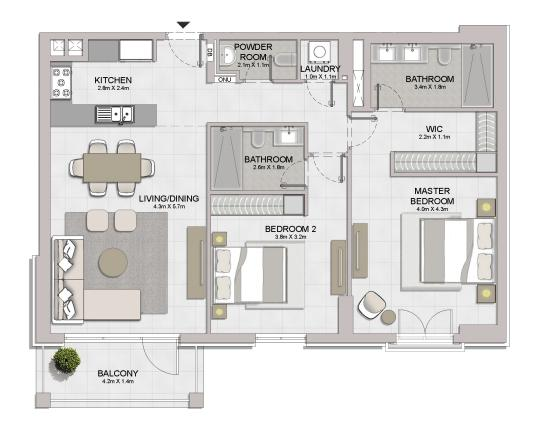






l	UNIT NO.		SUITE AREA		BALCONY AREA		TOTAL AREA	
			SQFT	SQM	SQFT	SQM	SQFT	
303	403	104.98	1130.00	7.38	79.44	112.36	1209.44	
502	602	104.94	1129.57	7.38	79.44	112.32	1209.01	





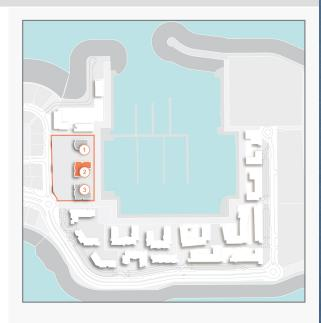


UNIT NO.	SUITE AREA		BALCONY AREA		TOTAL AREA	
	SQM	SQFT	SQM	SQFT	SQM	SQFT
203	104.98	1130.00	7.38	79.44	112.36	1209.44

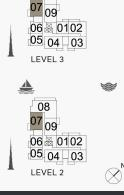
BUILDING 2

2, 3, 4





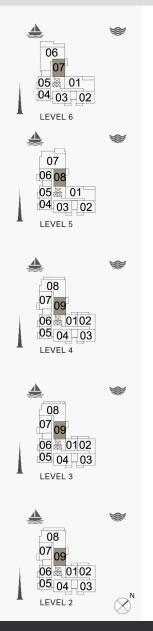
	UNIT NO.			SUITE AREA		BALCONY AREA		TOTAL AREA	
1				SQM	SQFT	SQM	SQFT	SQM	SQFT
	207	307	407	104.68	1126.77	7.38	79.44	112.06	1206.21

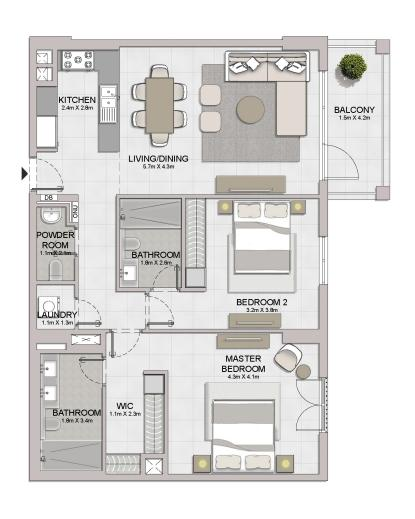


08

LAUNDRY

POWDER ROOM 1.1m X 2.3m





2 BEDROOM APARTMENT TYPE 8
BUILDING 2 - LEVEL 2, 3, 4, 5, 6



	UNIT NO.			SUITE AREA		BALCONY AREA		TOTAL AREA	
				SQM	SQFT	SQM	SQFT	SQM	SQFT
	209 309 409		104.16 1121.17	7.38	79.44	111.54	1200.61		
	508	607		104.10	1121.17	7.00	70.44	111.04	1200.01

08 07 09

06 🗟 0102

05 04 03

LEVEL 4

08 07₀₉

08 07₀₉

06 🗟 0102 05 04 03 LEVEL 2

06 🗟 0102

05 04 03 LEVEL 3

BUILDING 2 LEVEL

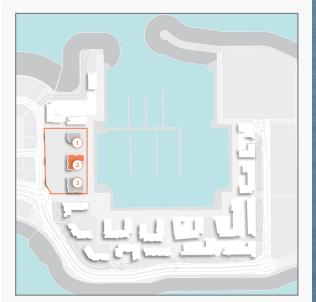




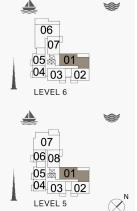


	UNIT NO.			SUITE AREA			CONY REA	TOTAL AREA	
				SQM	SQFT	SQM	SQFT	SQM	SQFT
	208	308	408	184.26	1983.37	25.32	272.54	209.58	2255.91

LEVEL 5, 6

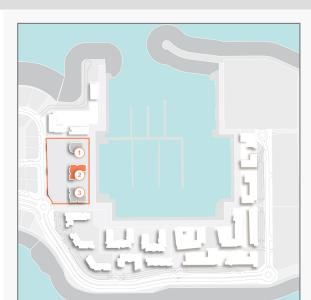




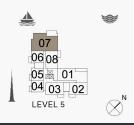


UNIT NO.		SUITE AREA		BALCONY AREA		TOTAL AREA	
			SQFT	SQM	SQFT	SQM	SQFT
501		168.29	1811.47	20.41	219.69	188.70	2031.16
601		168.24	1810.93	20.41	219.69	188.65	2030.62

BUILDING 2 LEVEL



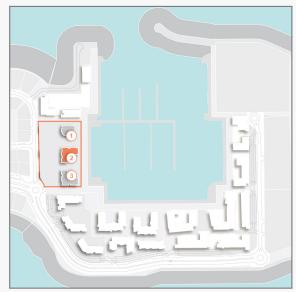


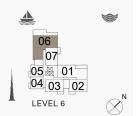


UNIT NO.	SUITE AREA		BALCONY AREA		TOTAL AREA	
	SQM	SQFT	SQM	SQFT	SQM	SQFT
507	212.50	2287.34	28.40	305.70	240.90	2593.04









UNIT NO.	_	JITE REA	BALCONY TOTAL AREA AREA			
	SQM	SQFT	SQM	SQFT	SQM	SQFT
606	205.16	2208.33	55.15	593.63	260.31	2801.96